


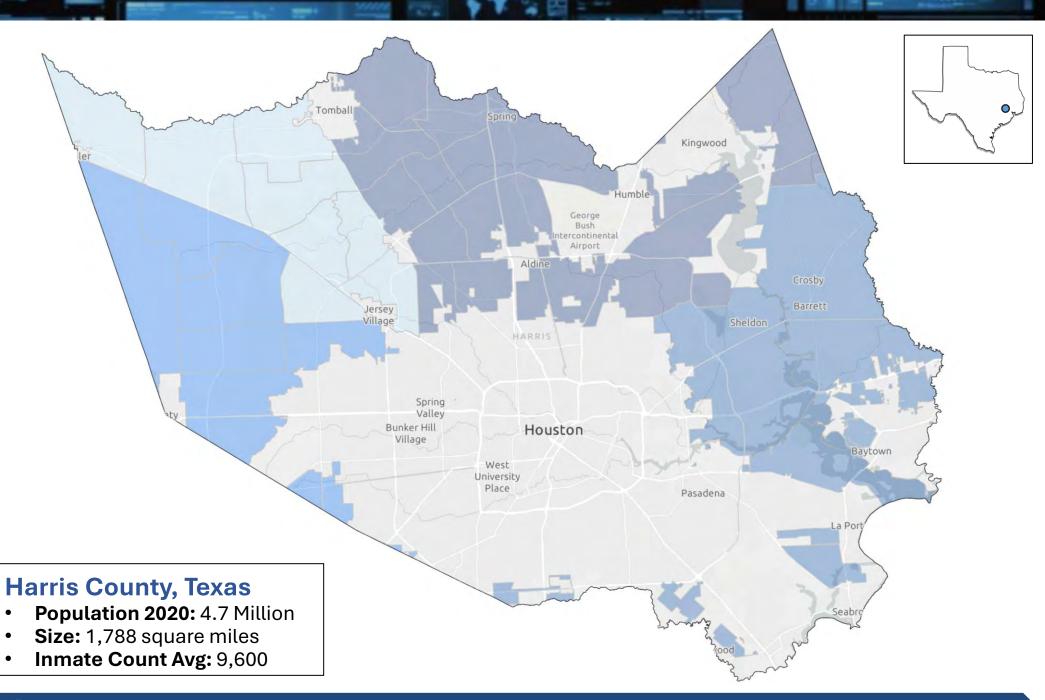
Presenter Biography



Anthony Bush serves as a Criminal Intelligence Analyst within the Harris County Sheriff's Office (HCSO) Criminal Intelligence Analyst Division (CAID) with a tenure of four years. Concurrently, he holds the rank of Technical Sergeant (E6) in the Air Force Reserves, functioning as a Geospatial Intelligence Analyst in Fort Worth, TX supporting the Pacific Fleet.

Anthony specializes in data-driven approaches to tactical and strategic crime analysis. Generating concise easy to read reports.

HCSO Jurisdiction



HCSO Agency Summary

Agency Summary

- HCSO is the nation's third-largest Sheriff's Office and staffs about 5,100 employees.
 With multiple correctional facilities across the county.
- It serves as the equivalent of the county police for over one million people residing in the unincorporated areas of Harris County with jurisdictional overlaps with multiple agencies.
- HCSO's CAID group is called upon to analyze and make insights on tens of millions of data points from various sources and answer outside agency requests.





Big Data



MO' DATA MO' PROBLEMS

- BIGGIE

Concentrate Data

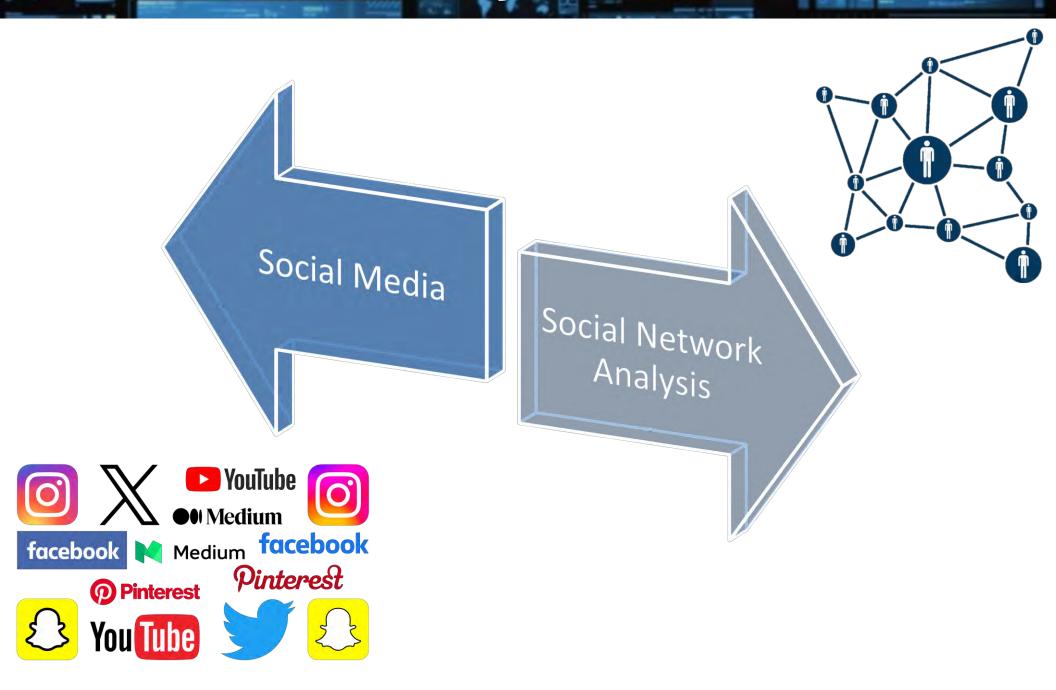
Multiple datasets: CJC, RMS, CAD, Bank, Calls, etc. (10 million+)

SQL or search filters applied (roughly 100,000 nodes)

SNA connects/merges groups (Network of 1,000 nodes)

Results reviewed in Excel (100 nodes)

Social Network Analysis is Not Social Media



What is Social Network Analysis?

Definition

- Social network analysis (SNA) is the process of investigating social structures through the use of networks and graph theory.
- It characterizes networked structures in terms of nodes (individual actors, people, or things within the network) and the ties, edges, or links (relationships or interactions) that connect them.

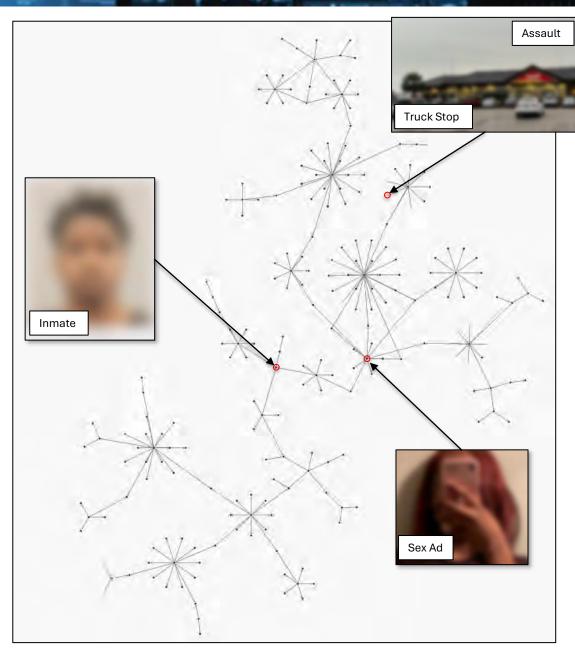
244.6K adult service ads



13,336 phone numbers

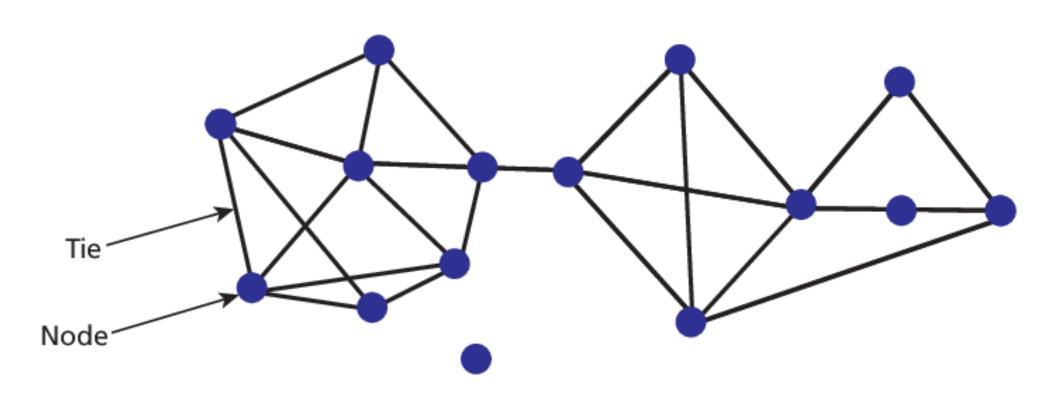


incidents, several addresses, and 33 phone numbers





What is Social Network Analysis?



Nodes & Ties

Nodes and ties can be anything to include person, place, MO, gang, phone number, deposit, car, or anything and everything under the sun.

Commonly Used Datasets







Human **Trafficking** Ads

Crime Incidents Correctional Data

Gang Data

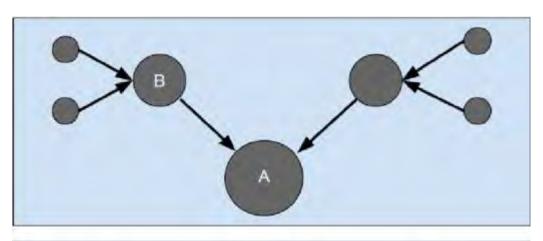
Money **Transfers**

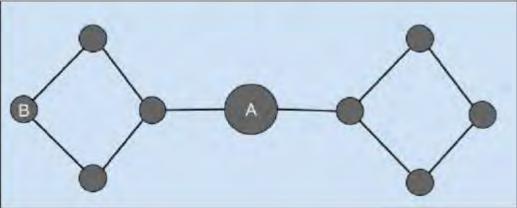
Crime Network





Eigenvector Centrality vs Betweenness Centrality





Eigenvector

This metric would highlights Node A as the most influential due to its connection to other influential nodes. Think of this as a General/Sheriff linked to Majors who carry out their orders.

Betweenness

This metric highlights Node A because information from that node will reach many or users in a shorter path.

Sample of Ideal Results for an Analysis

SNA Intelligence Generated

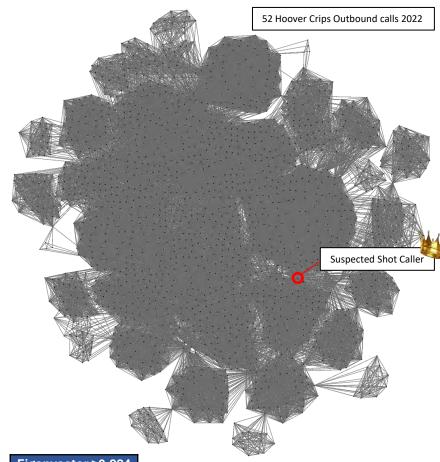
Outbound jail calls of 52 Hoover Crips, the most violent gang, (by murder count) in HCSO jurisdiction was analyzed over a one-year period (600K nodes). The second highest Eigenvector Centrality score along with several other nodes belonged to phone numbers of documented members of the Crips. The most connected phone number was contacted by over 12 different gang members in 2022.

Key Takeaway

Overall SNA principals applied to documented gang members calls uncovers key players in gangs. Moreover, the calls can be listened to in order to provide context to the node.

Number of Gangs of Members Contacting 111-111-1114 in 2022:

- 1. 52 HOOVER GANGSTER CRIPS x 7 members
- 2. BLACK DISCIPLES x 1 member
- 3. MANDINGO WARRIOR x 1 member
- 4. YOUNG MOB GORILLAS x 1 member
- 5. INSANE CRIPS/INSANE GANGSTER CRIPS x 1 member
- 6. HUNCHO GANG CRIPS x 1 member



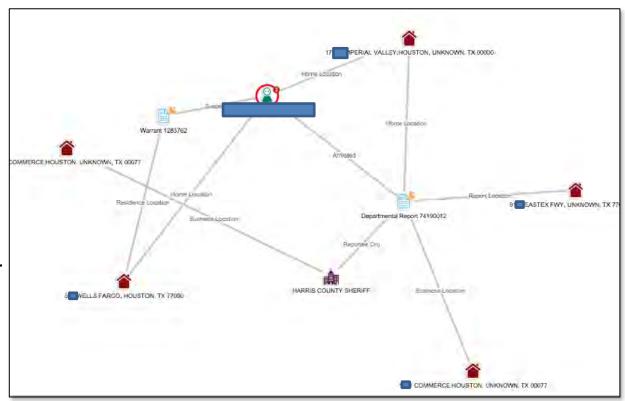
	Eigenvector ≥0.934							
	Node Label	Score						
	111111111	1						
	111111112	0.99144						
	111111113	0.99144						
Þ	111111114	0.99144						
	111111115	0.99144						
	111111116	0.94063						
	111111111	0.93919						
	111111112	0.93643						
	111111113	0.934						



Integrated SNA Software Limits

Built in SNA Tool Shortfalls


- RMS systems, local
 District Attorney
 defendant charts, and
 correctional data systems
 offer built in SNA tools.
- The problem with this is lack of integration to other datasets. You see two nodes are linked but they are all weighted the same. You cannot group them up by crime-type, region, or gang.




Struggles of Social Network Analysis

Starting Out

- Overall, as time progresses, the analyst gets better, and thus more successful outcomes become more common.
- At the start it can be frustrating and difficult. Also sometimes the analysis goes nowhere



SNA Walkthrough



Access to Data

The first step to analysis is obtaining data in a CSV/Excel format. This can be from an ODBC connection with your agency data using Microsoft SQL Server, SSRS Reports, Subpoena, and exports from front facing websites.

Data Literacy

Once you have the data you need to know how to interpret it, what data is even documented, and what is the primary key that can link it to other data sets.



Notable Dataset Elements







Geographical Location

- District
- Beat
- Address


Offense Type

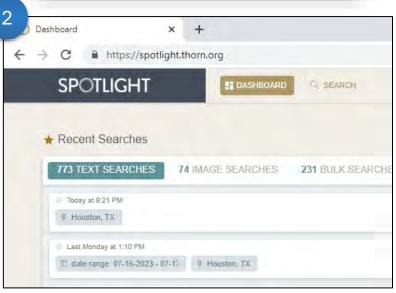
- Violent Crime
- Glock Switches
- CatalyticConverters
- Human Trafficking
- Juggings
- Fentanyl

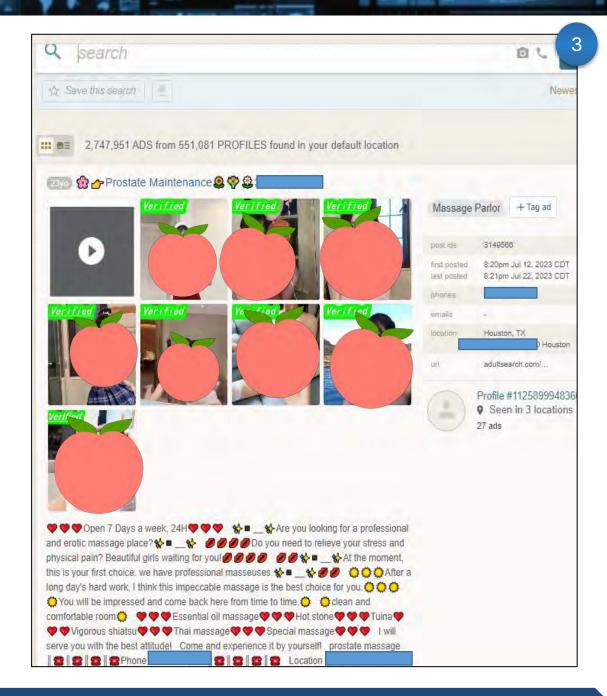
Gang Affiliation

- Bloods
- Crips
- Tango Blast
- Aryan Brotherhood

Acquiring Dataset (Human Trafficking Ads)







Acquiring Dataset (Phone Communication)

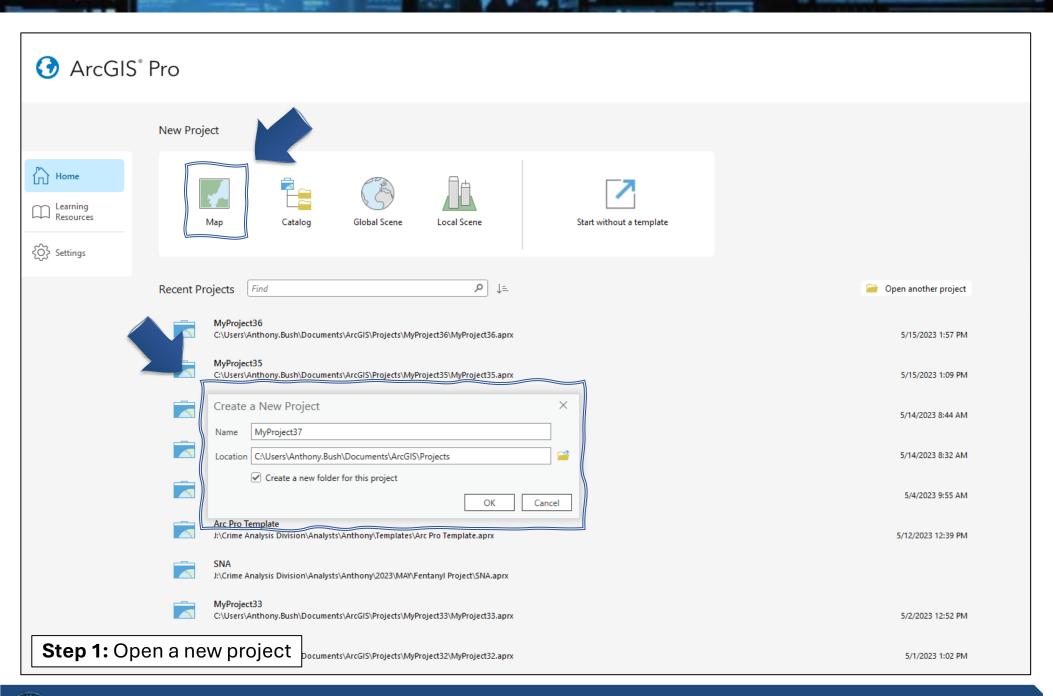


SECURUS Technologies

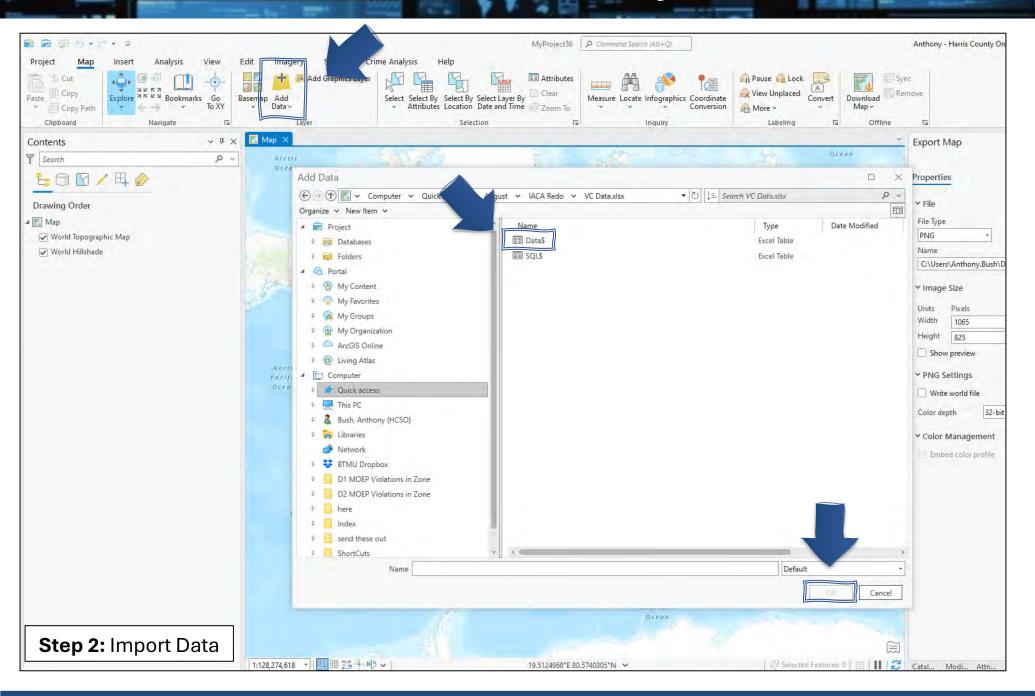
connecting what matters

M1	.	× ✓	$f_{\mathcal{K}}$	First Nam	e	3
⊿ A	В	С	D	E	F	G
1 Site	PortLo	c Ctry	Wirel	ess Diale	d#)est Zon	6tart Tim∈
2 Harris C	ou Pod 3-H	H (1	Υ	346	Local	01/01/2023 0
3 JA14 70	1 7B1-1	1	Υ	979	Interlata/In	01/01/2023 0
4 JA14 70	1 7B1-1	1	Υ	979	Interlata/In	01/01/2023 (
5 JA14 70	1 7B1-1	1	Υ	979	Interlata/In	01/01/2023 0
6 JA14 70	1 7B1-1	1	Υ	979	Interlata/In	01/01/2023 (
7 Harris C	ou Pod 3-H	H (1	Υ	346	Local	01/01/2023 0
8 Harris C	ou Pod 3-H	H (1	Υ	346	Local	01/01/2023 0
9 JA14 70	1 1 2D3-2	1	Υ	832	Local	01/01/2023 0
10 JA14 70	1 1 2D3-2	1	Υ	832	Local	01/01/2023 0
11 JA14 70	1 1 2D3-2	1	Υ	832	Local	01/01/2023 0
12 Harris C	ou Pod 3-H	H (1	Υ	346	Local	01/01/2023 0
13 Harris C	ou Pod 3-H	H (1	Υ	346	Local	01/01/2023 0
14 Harris C	ou Pod 3-H	H (1	Υ	346	Local	01/01/2023 0
15 JA14 70	1 7B1-1	1	Υ	979	Interlata/In	01/02/2023 0
16 JA14 70	1 7B1-1	1	Υ	979	Interlata/In	01/02/2023 0
17 JA14 70	1 7B1-1	1	Υ	979	Interlata/In	01/02/2023 0
18 JA14 70	1 1 2D3-2	1	Υ	832	Local	01/02/2023 0
19 Harris C	ou Pod 3-H	H (1	Υ	346	Local	01/02/2023 0
20 Harris C	ou Pod 3-H	H (1	Y	346	Local	01/02/2023 0
21 JA14 70	1 1 2D3-1	1	Υ	832	Local	01/02/2023 0
22 JA14 70	1 1 2D3-1	1	Υ	832	Local	01/02/2023 0
23 Harris C	ou Pod 3-H	H (1	Υ	346	Local	01/02/2023 0
24 JA14 70	1 1 2D3-1	1	Υ	832	Local	01/02/2023 0
25 Harrie C	on Dod 3 HI	4 4	V	346	Local	01/02/2023

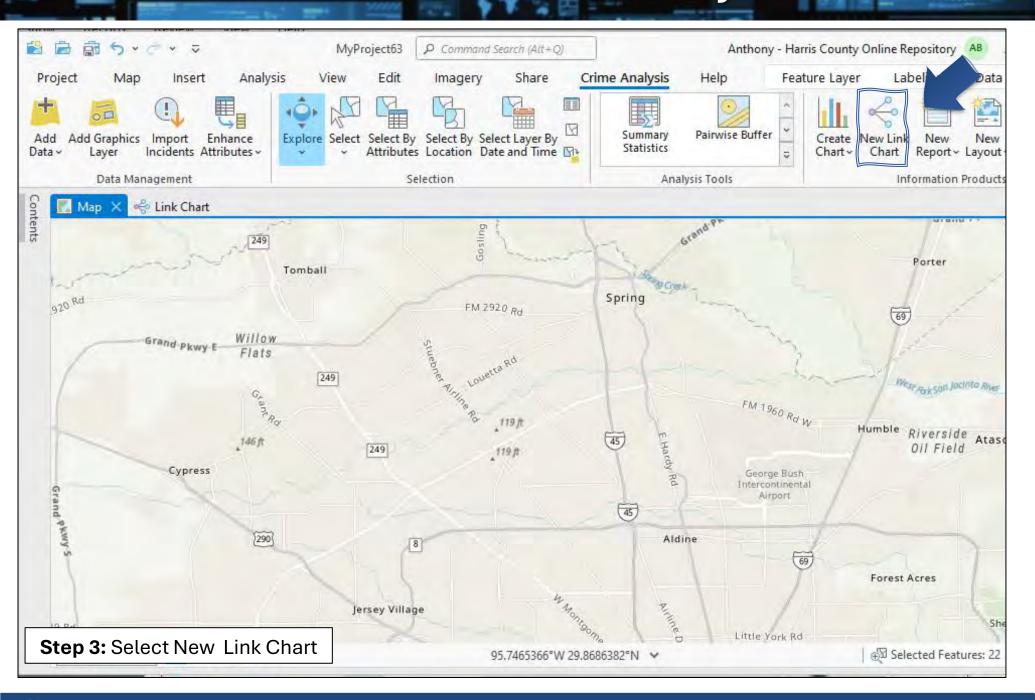
Open ESRI Arc Pro Map



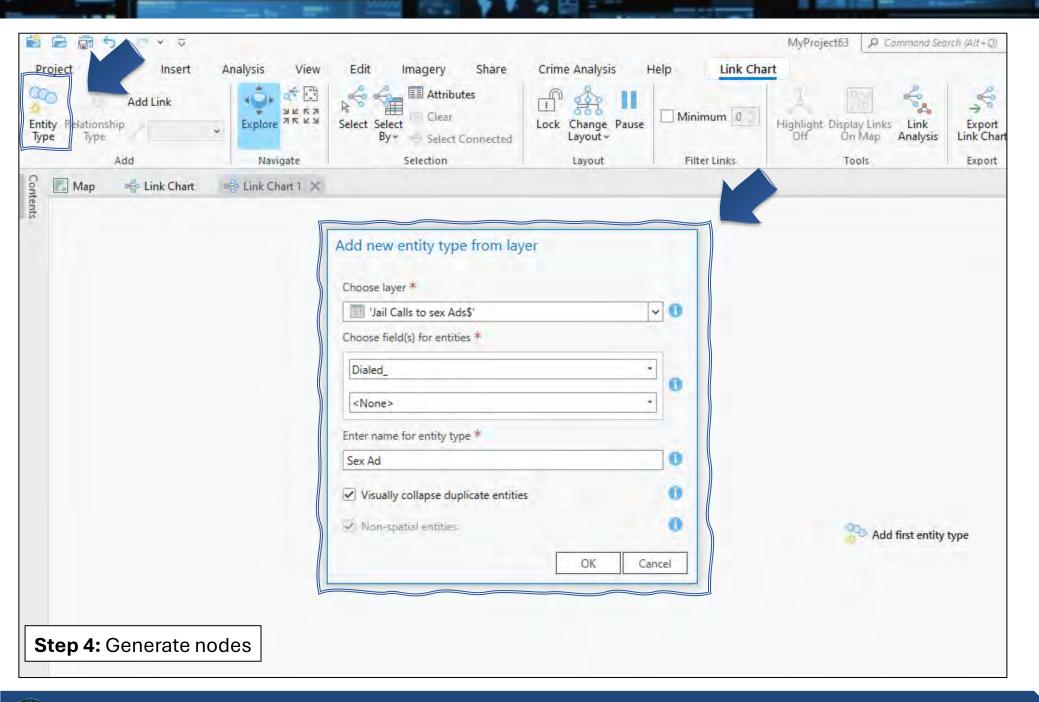
Add Data to Project



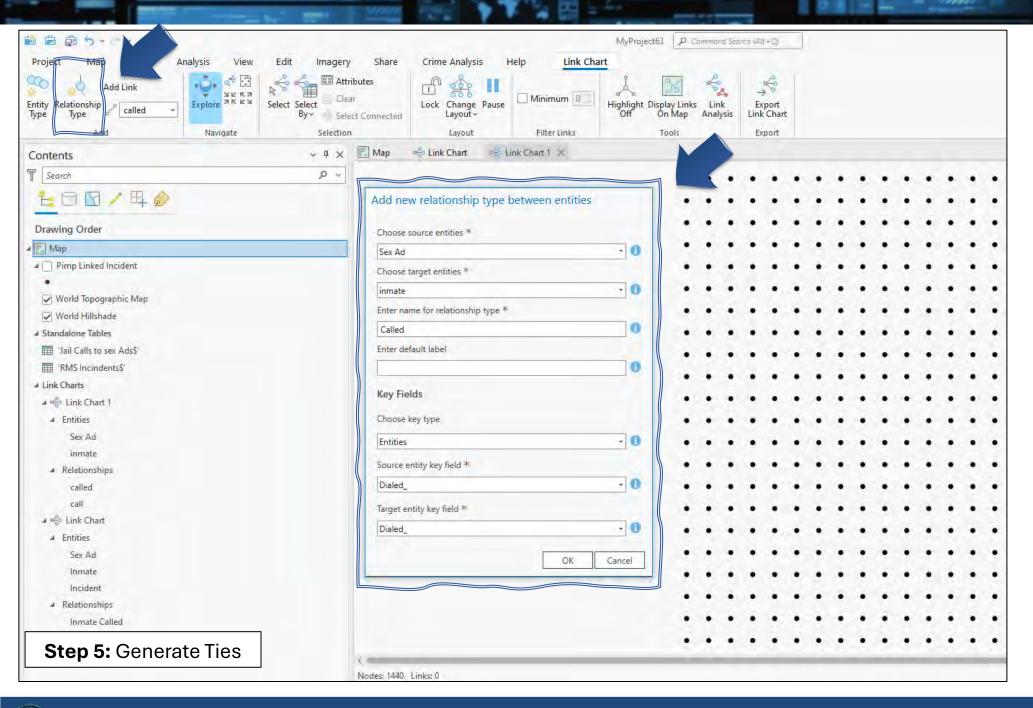
Add Link Chart to Project



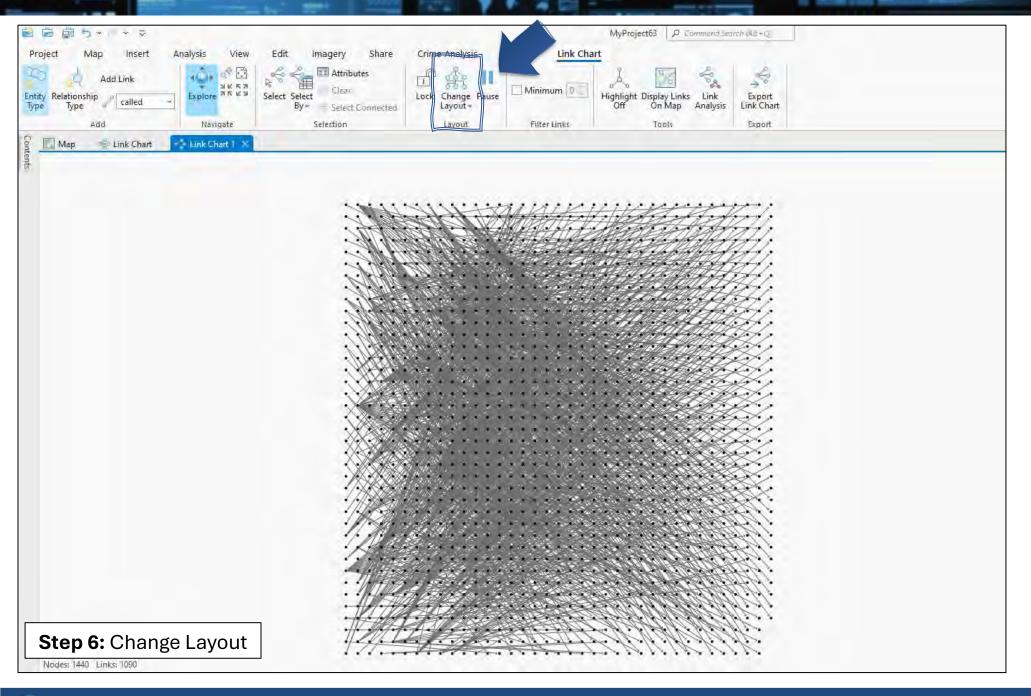
Add Nodes to Chart



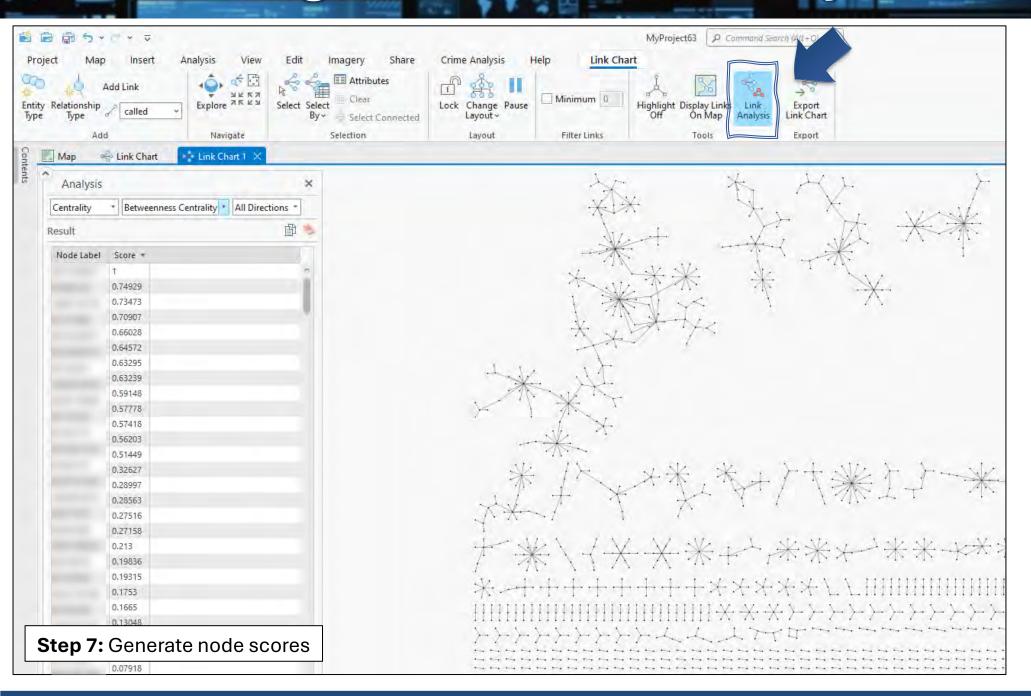
Add Links to Chart



Change Chart Layout



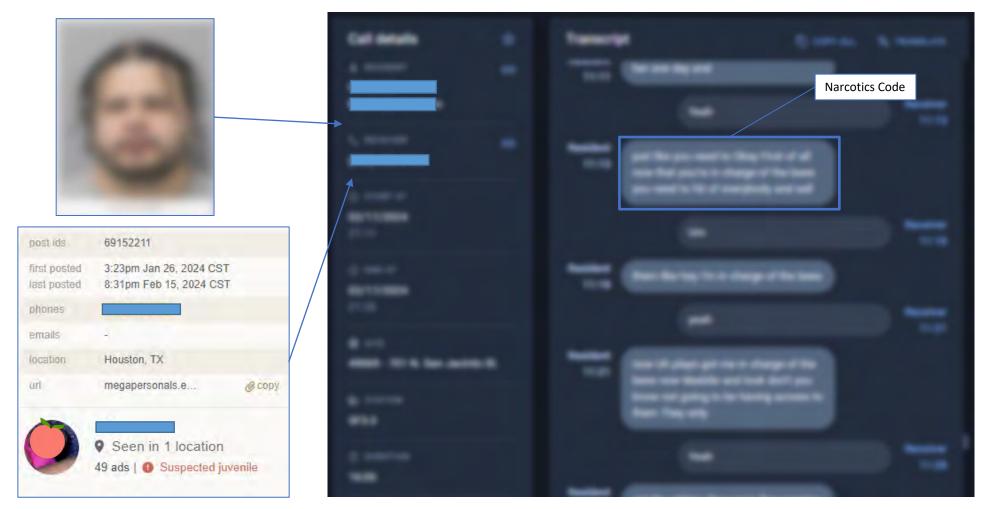
Find Significant Nodes for Analysis



Search Calls to Key Nodes

Targeting Inmate Nodes

Statistically significant inmate nodes or phone numbers, that talk about Human Trafficking, can be keyword searched for actionable intelligence. Additionally, inmates that speak with linked phone numbers about Human Trafficking can be considered as possible informants in the Human Trafficking scene in Houston. See below example for an inmate talking a woman linked to Human Trafficking about selling suspected narcotics.



Bonus Links



So Much Data!!



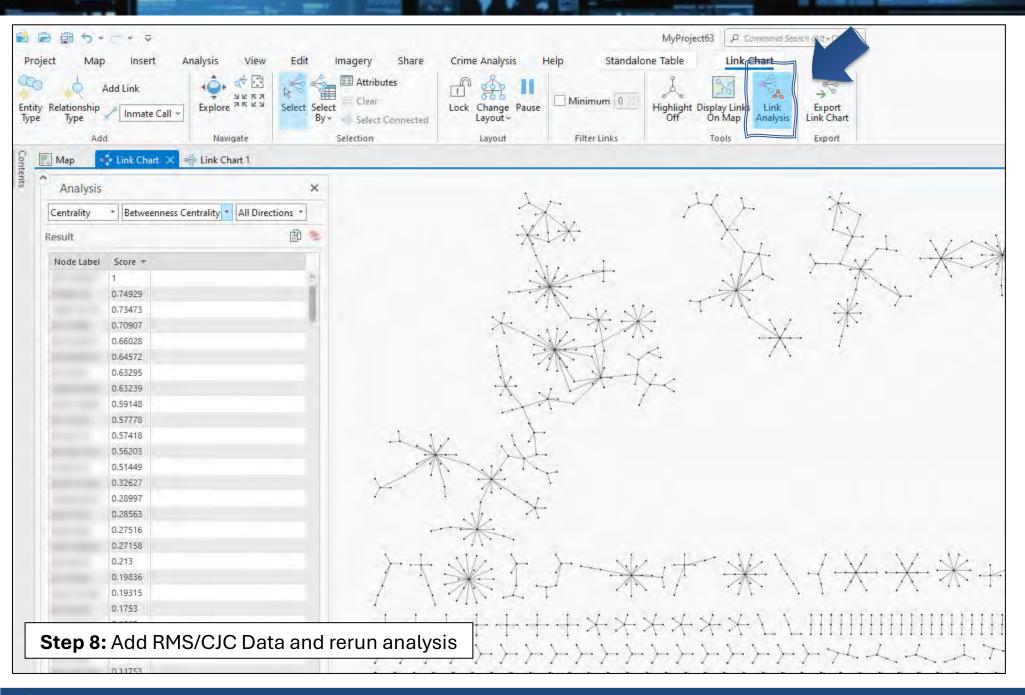





MISC CJC Data Gathered

RMS Criminal Incidents

RMS Incidents Added for Analysis



Key Nodes



Subject #2: Young Adult Background: Inmate is charged with Murder of a female whom he was in an intermittent relationship with for several months.

Subject #1: Sex Ad Phone # Background: Over the past three years the phone number linked to the ad has been called by 18 different inmates.

Subject #3: Sex Ad Phone #Background: In 2024 alone seven different inmates have contacted the phone number linked to several sex adds.

HERB&L INCENSE EMPIRE

HOME SHOP V SHIPPING ABOUT CONTACT US V FAQS TRACK YOUR ORDER CUSTOMER REVIEW

BROWSE

HOME / SHOP

Dank vapes and exotic carts

DMT Vape Pen

Herbal Ecstasy

Herbal Incense

K2 For sale

K2 Spray

Liquid K2

Liquid K2 On Paper

RUNTZ BRAND

Uncategorized

K2 FOR SALE

1 Gallon Liquid K2

\$8,000.00



Default so



K2 FOR SALE

100 MI Clear Liquid K2 EXTRA

POTENT

\$300.00


HERBAL INCENSE
100% Natural Exotic
Therapy
\$60.00



Step 1: Narcotics can be obtained online or the streets by outside parties



Step 2: Ne'er-do-well soak paper in narcotics and mark it as confidential mail for an inmate.



Step 3: Sheets are then smuggled into jail via the mail or third party.



Step 4: Due to poor quality control inmates' overdose on potent drugs.

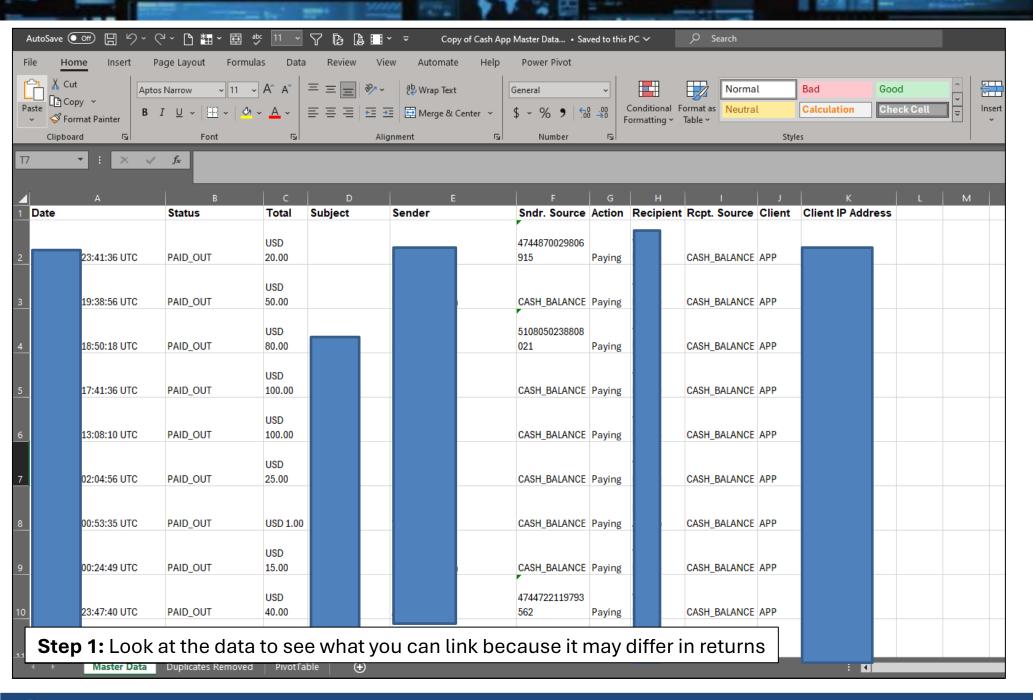
Follow the Money

Drug Transactions

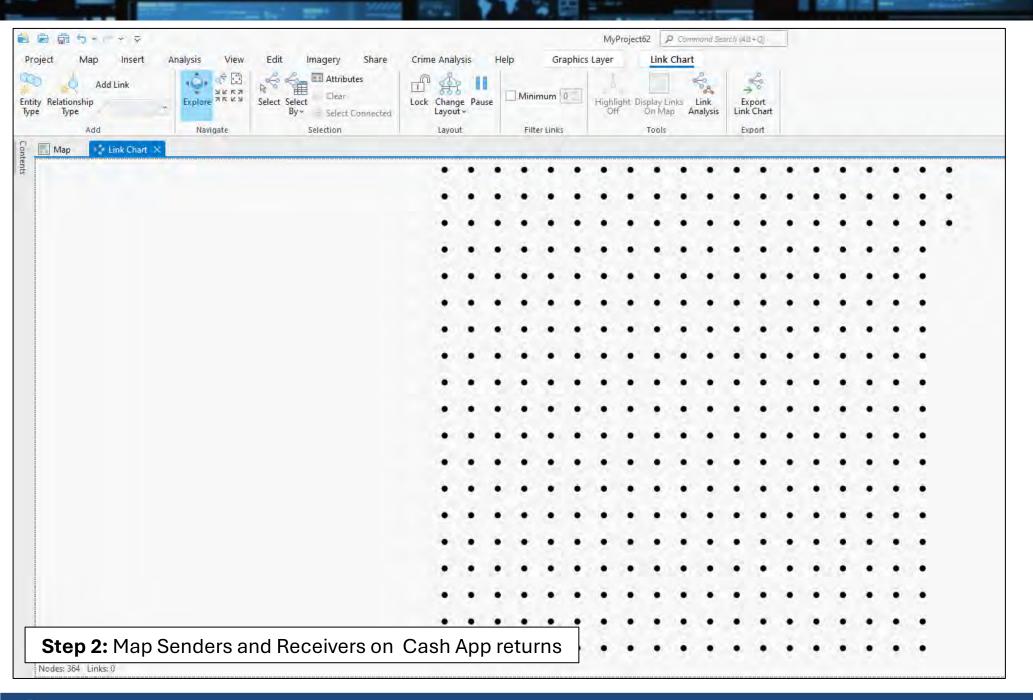
- Domino size sheets of laced paper can sell for an average of \$50. They pay the supplier using money transfer apps like Cash App
- Inmates smoke the paper to obtain a high. Sometimes the paper is laced with fentanyl.
- Using keyword searches on transcribed calls or searching phone numbers of callers, Cash App accounts are rapidly identified.
- Cash App/Zelle transactions of drug traffickers are subpoenaed by investigators and the data is exploited by Crime Analysts.



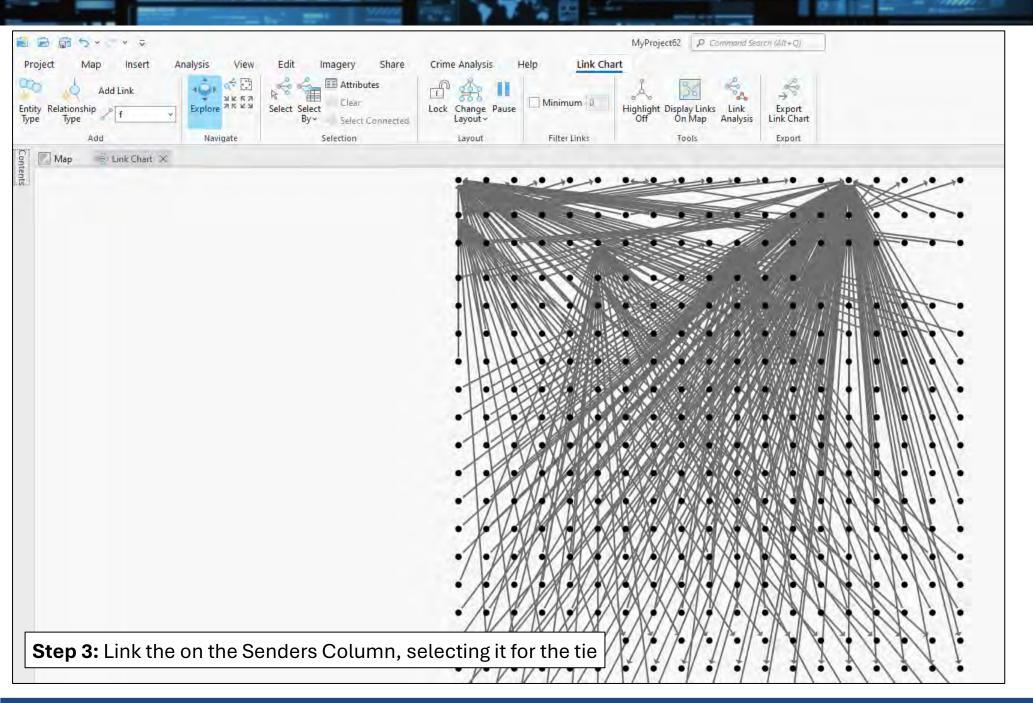
Examine the Data



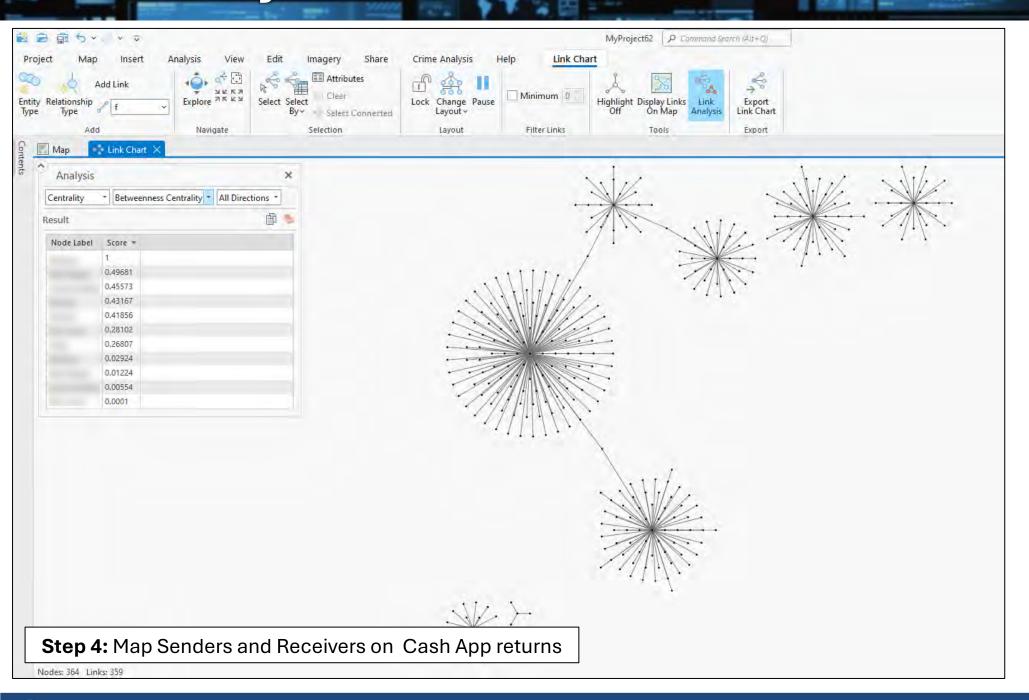
Generate Nodes Warrant Returns



Link Nodes Warrant Returns



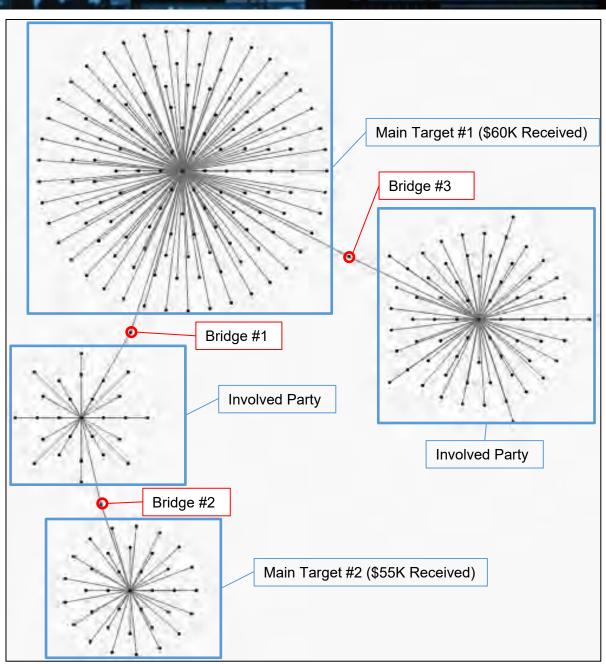
Analyze Nodes Warrant Returns



Translate the Data

Drug Cash App Targets


- Cash app bridges were discovered from two primary target accounts.
- These bridge accounts can be subpoenaed and expand the network.
- Ideally the information gathered will aid investigators in disrupting the network of drug traffickers in the jail and save lives.



Determining Gang Leadership

Gang Leadership

In this final example shows how SNA can uncover gang leadership structure by merging gang membership with Jailhouse call logs.



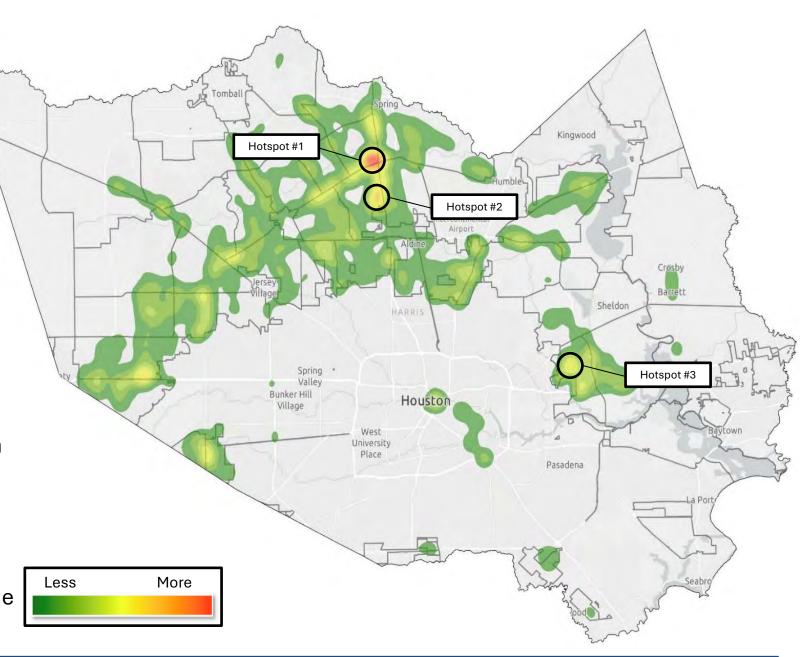
Consult Geographical Data

Kernel Density

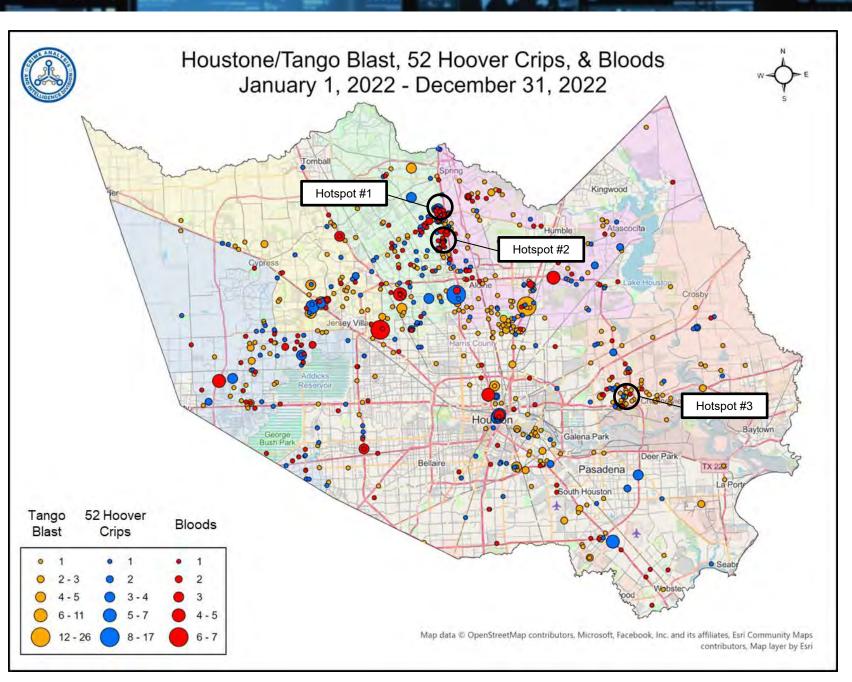
The Kernel Density map to the right shows violent crime incidents in HCSO jurisdiction in one month. By focusing on SNA on violent gangs and criminals in the area it will have a significant impact on the reduction of violent crime in the County.

Hot Spots

- Cypress Station Area (District 1)
- Ella Blvd Area (District 1)
- Cloverleaf and Uvalde (District 3)



Consult Geographical Data

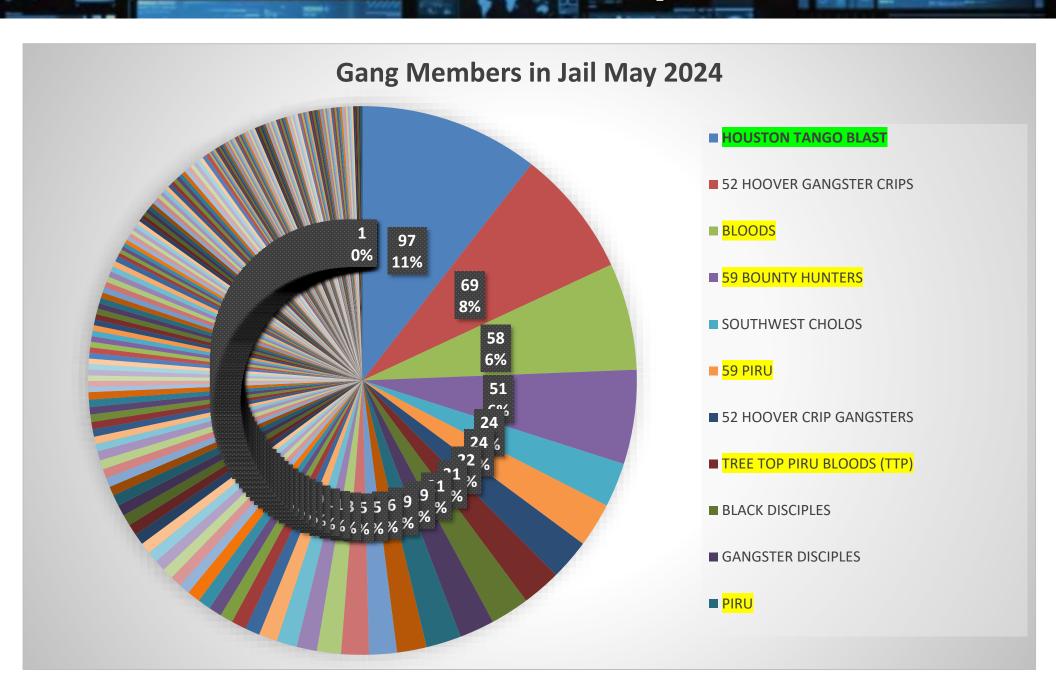


Gang Analysis

The top three gangs by volume were mapped and aggregated on combined X and Y values to show intensity of activity.

Spatial visualization allows for another method of showing the impact of a gang in an area.

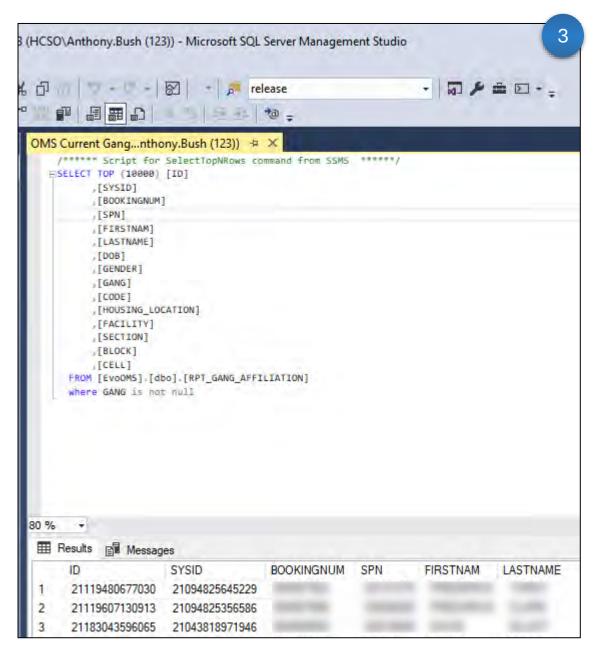
Consult Inmate Population



HCSO Violent Crime Visualized







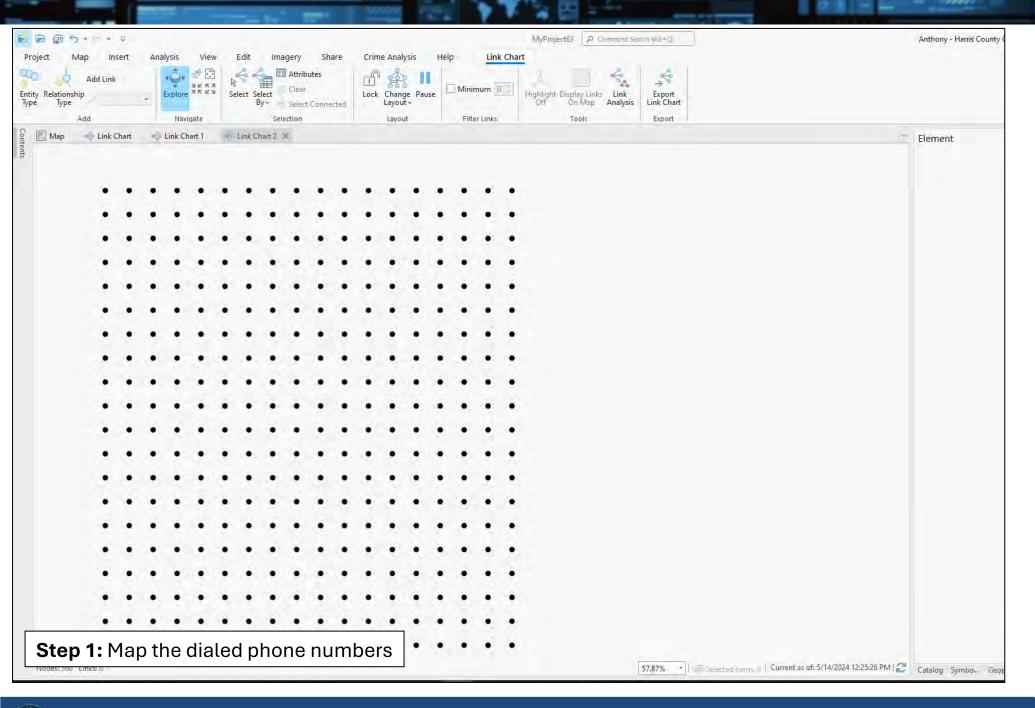
HCSO Violent Crime Visualized



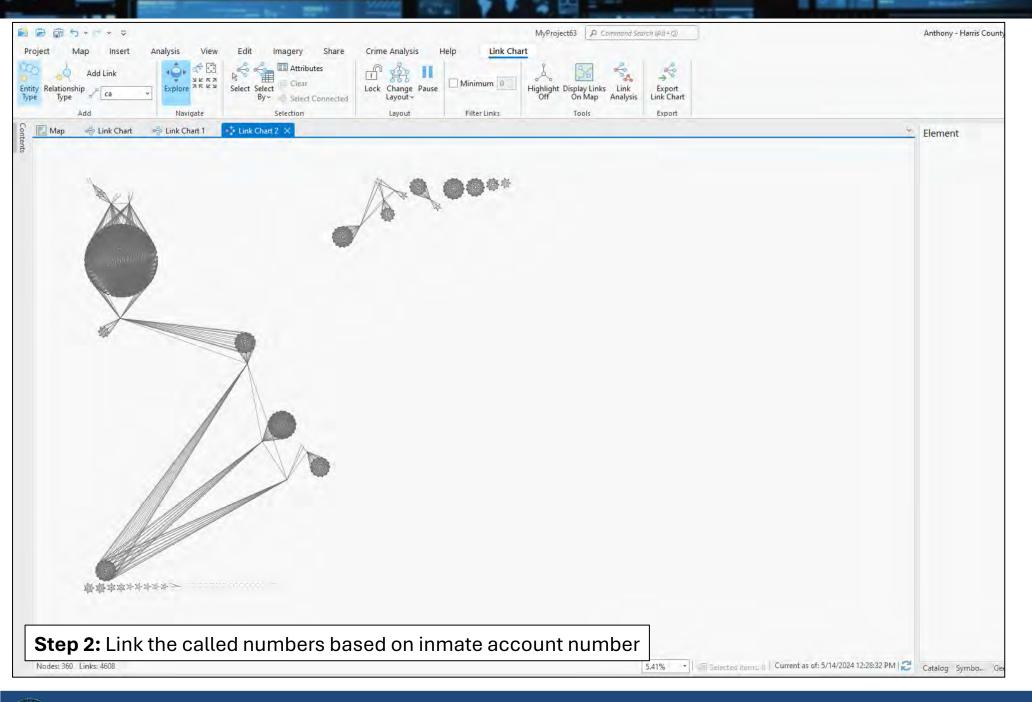


M	1	▼ :	×	V	fx	First	t Name		3
4							_	1 -	
4	A	В	ш	C	10.00	י ט	t Direct		G
1	Site	PortLo	-	Ctry		eless	Dialed	#)est Zon	
2	Harris Cou				Υ		3	1Local	01/01/2023 (
	JA14 701 ľ		1		Υ		9	9 Interlata/In	
4	JA14 701 ľ	7B1-1	1		Υ		9	9 Interlata/In	01/01/2023 (
5	JA14 701 ľ	7B1-1	1		Υ		9	9 Interlata/In	01/01/2023 (
6	JA14 701 ľ	7B1-1	1		Υ		9	9 Interlata/In	01/01/2023 (
7	Harris Cou	Pod 3-HF	1 (1		Υ		3	1Local	01/01/2023 (
8	Harris Cou	Pod 3-HF	I (1		Υ			1Local	01/01/2023 0
9	JA14 701 ľ	2D3-2	1		Υ			5 Local	01/01/2023 0
10	JA14 701 ľ	2D3-2	1		Υ			E Local	01/01/2023 0
11	JA14 701 ľ	2D3-2	1		Υ		8	5 Local	01/01/2023 0
12	Harris Cou	Pod 3-HF	1 1		Υ	,	3	1Local	01/01/2023
13	Harris Cou	Pod 3-HF	1 1		Υ	,	3	1Local	01/01/2023
14	Harris Cou	Pod 3-HF	1 1		Υ	,	3	1Local	01/01/2023
15	JA14 701 ľ	7B1-1	1		Υ		9	9 Interlata/In	01/02/2023 0
16	JA14 701 ľ	7B1-1	1		Υ		9	9 Interlata/In	01/02/2023 0
17	JA14 701 ľ	7B1-1	1		Υ		9	9 Interlata/In	01/02/2023 0
18	JA14 701 ľ	2D3-2	1		Υ			5 Local	01/02/2023 0
19	Harris Cou	Pod 3-HF	1 1		Υ		3	1Local	01/02/2023 0
20	Harris Cou	Pod 3-HF	1 1		Υ		3	1Local	01/02/2023 0
21	JA14 701 ľ	2D3-1	1		Υ			E Local	01/02/2023 0
22	JA14 701 ľ	2D3-1	1		Υ		1	E Local	01/02/2023 0
23	Harris Cou	Pod 3-HF	1 1		Υ		3	1Local	01/02/2023 0
24	JA14 701 ľ	2D3-1	1		Υ		8	5 Local	01/02/2023 0
25	Harrie Cou	Dod 3 HL	14		v			1Local	01/02/2023

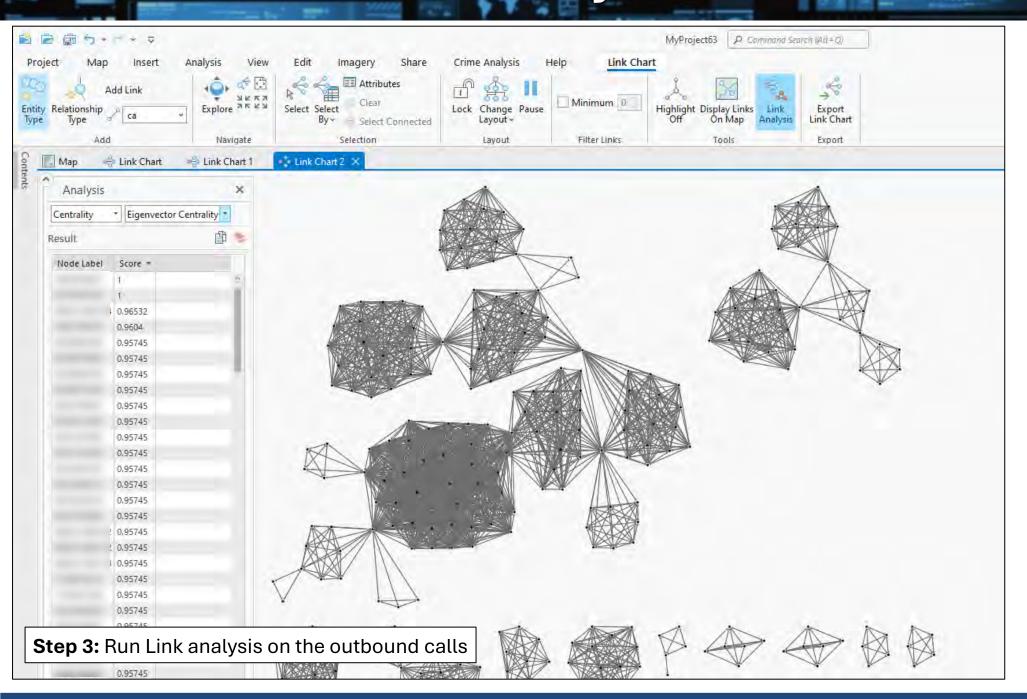
Generate Nodes Jail Calls



Generate Connections



Run Analysis



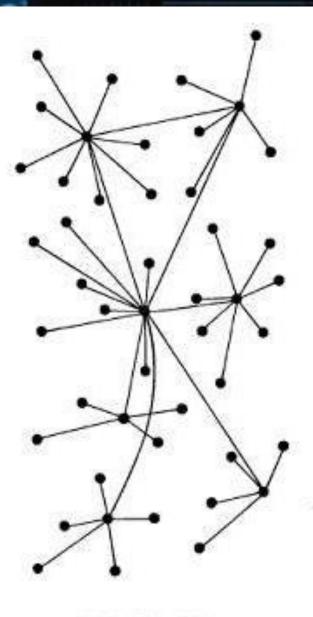
Most Contacted Nodes

Network Summary

Comparing the last six months of jail calls of the roughly 120 nodes shows three numbers that are called by three or more documented Tango Blast / Houstone set gang members.




Tango Blast Subsets								
Documented in TX Gang	Phone Numbers	Accounts						
N/A	0000001784	3						
Tango Blast / Houstone	7100720007	3						
59 Bounty Hunters	712000000	3						



DECENTRALIZED (B)

Top Scoring Nodes



Subject #2: Background: 29 YOA Blood gang member with an open warrant for violation of a protective order. Family violence history.

Subject #1: Background: Young female who may be a friend of an inmate in jail for Capital Murder.

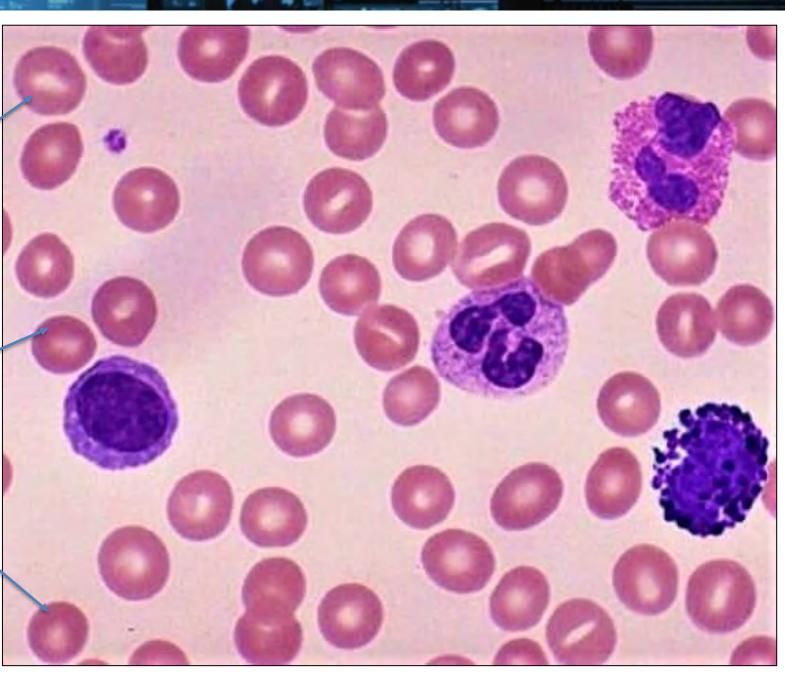
Subject #3: Background: 48 YOA
Houstone/Tango Blast gang member who recently assaulted someone with a glass bottle.

Bonus Gang

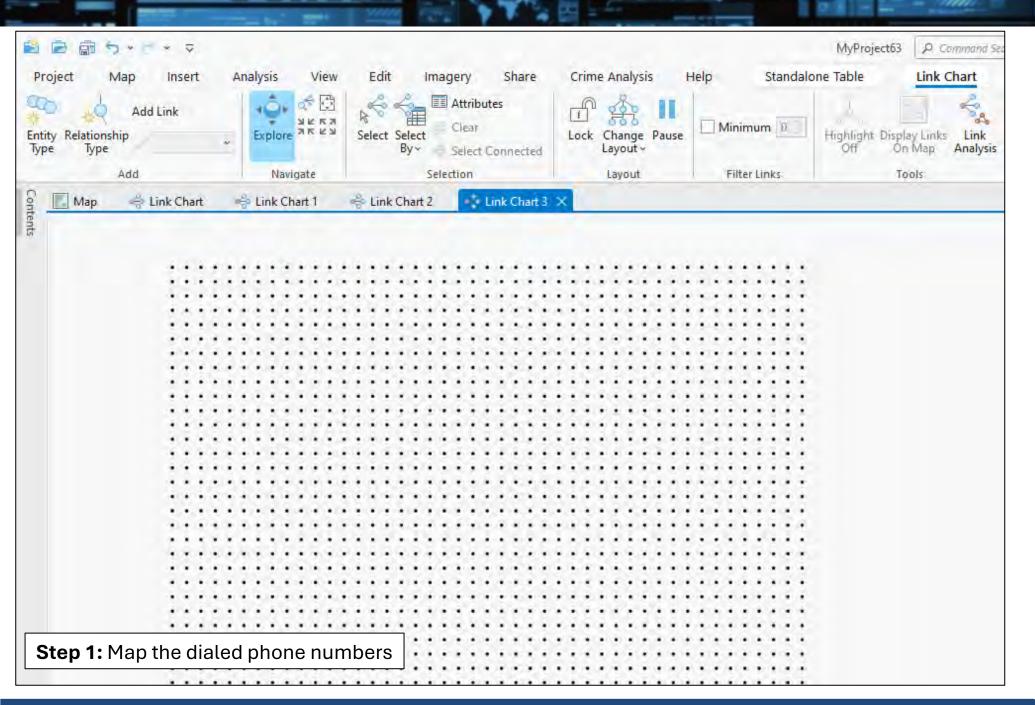




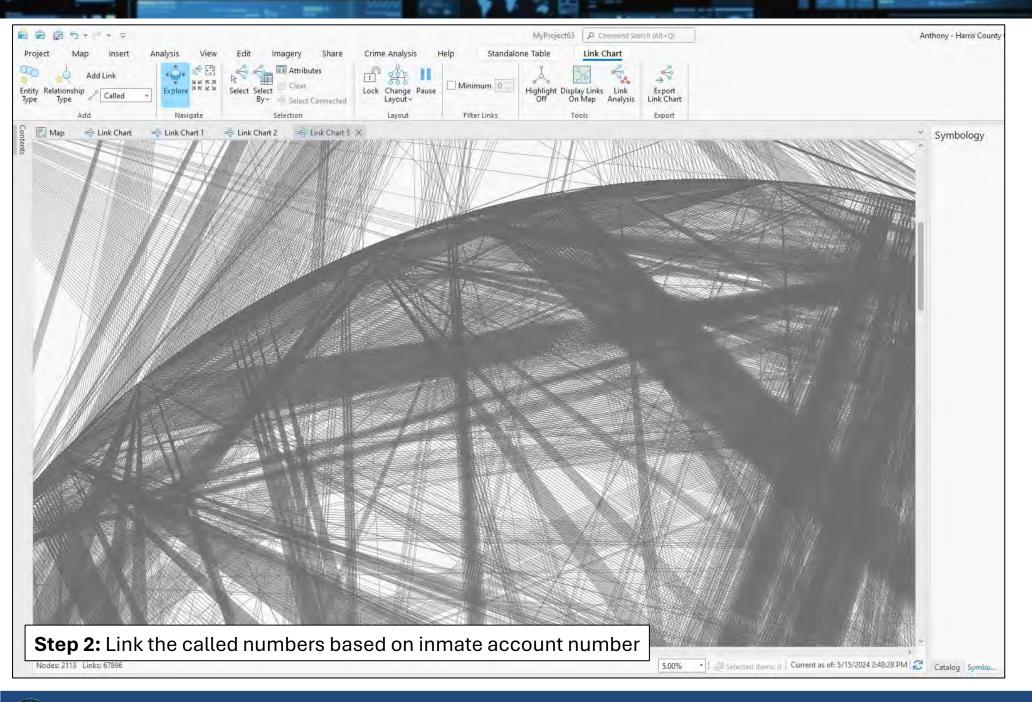




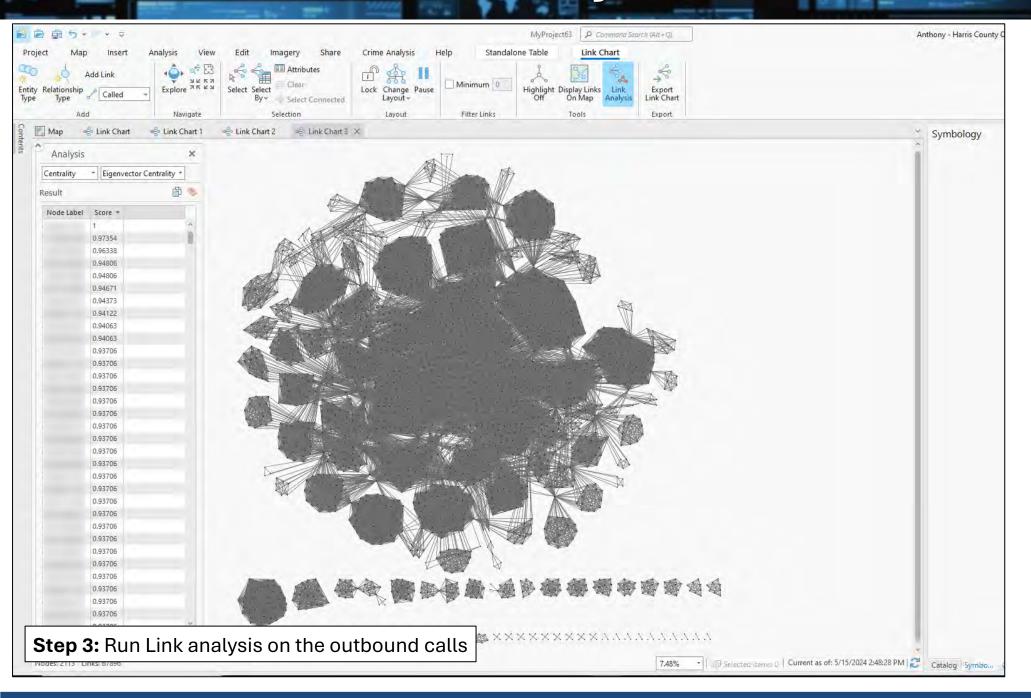
Generate Nodes Jail Calls



Generate Connections



Run Analysis



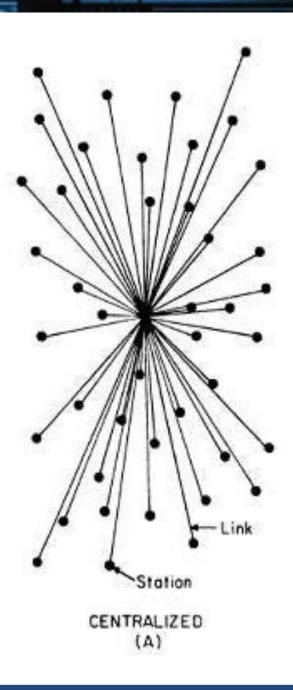
Most Contacted Nodes

Network Summary


Comparing the last six months of jail calls of the roughly 156 nodes shows nine numbers that are called by three or more documented blood set gang members.



Blood Subsets									
Gang	Phone Numbers	Accounts							
59 Bounty Hunters	7100000400	11							
Tree Top Piru Bloods (TTP)	0002101200	4							
N/A	***********	4							
Multi-Gang (Bloods)	0000011074	3							
N/A	0000010000	3							
Multi-Gang (Hispanic)	0000001105	3							
Southwest Cholos	7100021000	3							
Multi-Gang (Hispanic)	7100007005	3							
N/A	8400100015	3							



Top Scoring Nodes



Subject #2:
Background: 39 YOA
Southwest Cholos male linked
to capital murder case from
2004. May have been deported
after serving his time.

Subject #1:
Background: 41 YOA linked to multiple gang members predominantly Blood set.
Committed recent property crimes.

Subject #3:
Background: Not linked to a gang member but is a female who talks with a documented member.

Takeaways

Key Takeaways

The key takeaway is that by using SNA you can find structures and significant people in large datasets.

Best Application

The best application I have discovered of this software is combing local jail calls with other datasets. Applying centrality metrics to at least a year of communication uncovers possible leaders in a gang. The top scoring phone numbers/inmates have been linked to founders of gangs, second in command, and major narcotic traffickers.

Collaboration

Due to the ubiquity of phone numbers results, often the results loop in Federal partners already investigating some highlighted numbers, but they don't know of the inmates talking to them or other phone numbers linked.





Takeaways

Targeting

By using SNA, Law Enforcement can leverage this untapped data at no additional cost to the agency. This narrowing and filtering of data allows force multiplication. By utilizing targeting-based data to strike only critical elements in organized crime or crime types, command staff can maximize the impact of the limited resources in staffing they have.



1 x B-1 Lancer



200 x B-25-Bombers

Questions & Contact Info

Anthony Bush

Agency: Harris County Sheriff's Office

Title: Crime Analyst

Email: Anthony.Bush@sheriff.hctx.net

Office: 832-927-1050



This information is for operational/informational use only and does not represent the official crime event data captured by the Harris County Sheriff's Office. This information is intended for law enforcement use only and is not intended to be released to the public as the official crime statistics of the Harris County Sheriff's Office.

The Crime Data represents basic/general data of incidents based on the highest offense listed in a particular report and does not reflect the FBI's NIBRS coding system in that lesser included offenses may not be included. As data is submitted, routine data validation are applied to ensure completeness, however, the responsive data contained within this report may have been retrieved from the system prior to being subject to or completing those validation routines, and as such, may contain inaccuracies, be incomplete or not reflect every incident that may have occurred with the specified jurisdiction for the requested timeframe. The data may or may not have been screened through the Harris County Sheriff's Office records department and therefore may reflect:

- Information not yet verified by further investigation and may include mechanical or human error.
- > Preliminary crime classifications that may be changed at a later date based upon further investigation.

